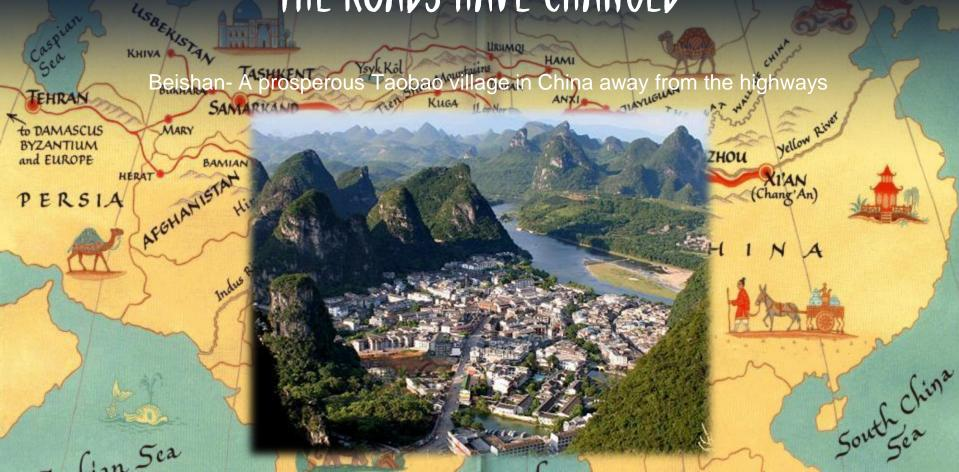


ENABLING A BETTER CONNECTED WORLD

Mapping your transformation into a digital economy with Global Connectivity Index 2016



THE ROADS HAVE CHANGED



CONNECTIVITY CHANGES LIFE

Homeless person in Sweden (Stockholm, 2015) Bill Payment queue in India (Himachal Pradesh, 2015)

CONNECTIVITY IS THE 4TH UTILITY



Connectivity is changing the world, but what defines connectivity ?

BROADBAND – BASIC INFRASTRUCTURE



12 Million

New jobs created by Alibaba Group

- Direct: 9.7 Million
- Indirect: 2.0 Million

IOT- FROM PEOPLE TO THINGS



DATACENTER & CLOUD - INNOVATION DRIVER



mGov: 337 federal government services gone mobile in 2015 in UAE; FEDNet initiative launched



Healthcare: UAE targeting 500,000 medical tourism visitors by 2020 with cloud based workflow



Education: Datacenter infrastructure for increased automation and scalability across 17 HCT campuses

BIG DATA – THE NEW MOORE'S LAW



Business Value Creation

- New Business
- User Insight
- Experience Improvement

GovernmentFinanceDigital Content

Eco-system Enablement

Process Optimization Automated Security Smart Operations

BIG



Operation Efficiency

Connectivity is driving Digital Economies....

DIGITAL ECONOMY IS COMING...

Digital Economy Transformation Program



Source: Boston, Huawei GCI

HOW TO MEASURE DIGITAL ECONOMY TRANSFORMATION?

Economy

Digital Economy Transformation





GCI: FOCUSING ON ECONOMIC DIGITIZATION SINCE 2014

Research theme

White paper

2014 1st release New economic barometer 2015 2nd release Full national assessment

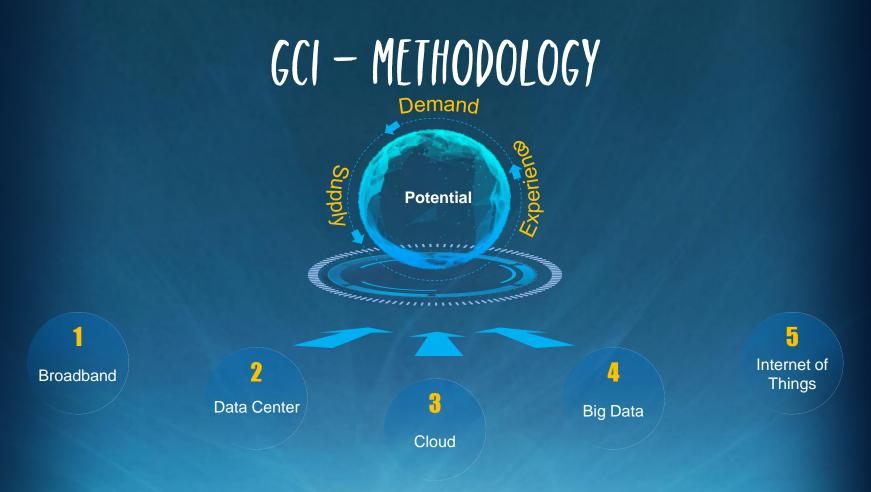
25 nations 16 indicators 50 nations 38 indicators 50 nations 40 indicators 10 verticals

model

2016 3rd release

Digital economy

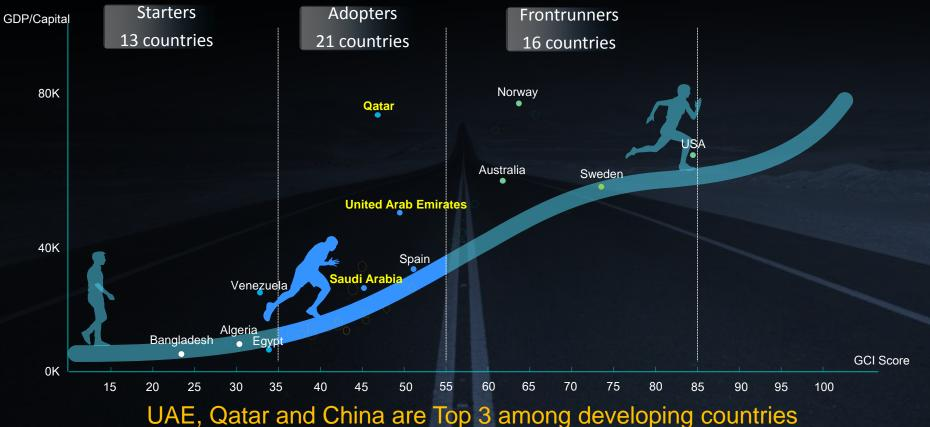
Scope



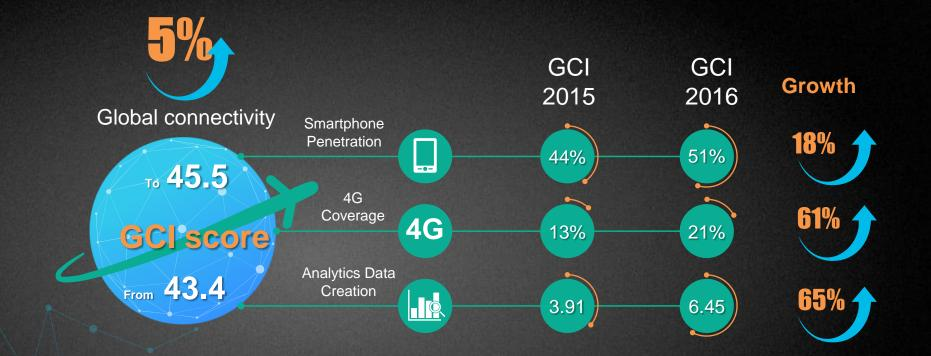
Five Technologies Facilitate ICT Development



GCI RANKING: ME ARE LEADING IN ADOPTERS



TRANSFORMATION INTO A DIGITAL ECONOMY IS ACCELERATING



DIGITAL INFRASTRUCTURE DRIVES ECONOMIC GROWTH

Information Society Strategy	
Ireland NBP Digital Britain China's National IoT Plan	Broadband Canada
Digital Italy Plan Vision 2023 e-Japan	USA NBP
1 GCI 1	
= 2.1% Competitiveness	
= 2.2% Innovation	



= 2.3% Productivity

STEP BY STEP APPROACH







ASCEND TO A BETTER CONNECTED WORLD

Frontrunners

Big Data

Adopters 4G/Fiber DC/Cloud

Starters Broadband

Ascend to Connected World

ADOPTER: CHINA UNLEASH DIGITAL ECONOMY POTENTIAL



US\$415Bn ICT Spending in 2015

FTTH

eCommerce

China NBN (2020)

1GDDS (developed city)

50Mbps (common city)

100Mn By 2015



FRONTRUNNER: UK ENTERS INTO FULL IOT SOCIETY

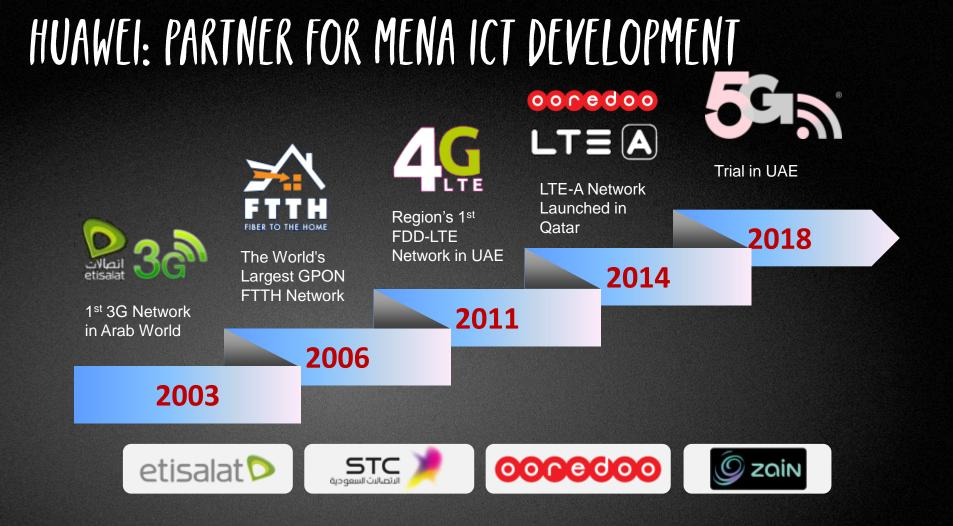
65 GCI Score US\$415Bn ICT Spending in 2015

Superfast BB by 2017 DC Energy Tax **Embracing IoT**

95%

0% Energy Tax 40Mn IoT government

invest.



HUAWEI: INNOVATION FOR A BETTER TOMORROW\$30Bn1015,000

R&D Investment Accum.

JICs & Labs

Talents Development









